CALVESTON COUNTY OFFICE OF EMERGENCY MANAGEMENT DISASTER GUIDE



Preparedness Saves Lives

MAKE A PLAN
BUILD A KIT
STAY INFORMED













GCOEM.ORG



COUNTY JUDGE MARK HENRY
Director of Emergency Management

At the Galveston County Office of Emergency Management, our commitment is unwavering. We work tirelessly preparing for and responding to all types of disasters. While hurricanes pose a significant threat to our Texas Gulf Coast, we remain ready for all potential hazards. Visit www.gcoem.org for essential resources to help you craft an effective preparedness plan, assemble a disaster kit, and stay informed with official alerts. Preparedness saves lives.

— County Judge Mark Henry



Scan this QR code for the Galveston County Office of Emergency Management.



HURRICANE SEASON JUNE 1ST - NOVEMBER 30TH

HURRICANE THREATS



Storm Surge



Wind



Inland Flooding



Tornadoes

Make a Plan

Prepare For All Hazards



Scan here for more information:

Make a Plan



COMMUNICATION

- ☐ Choose someone out of area to coordinate info
- ☐ Sign up for mass notifications
- **☐** Write down essential land line numbers
- Buy an AM/FM radio with alternate power sources
- ☐ When cell towers are overwhelmed, try texting
- □ Choose rendezvous location in advance



PLAN FOR ALL-HAZARDS

Does your plan prepare you for these types of emergencies?

- Hazardous Materials Release
- ☐ Flashflooding & Flooding
- Power Outages

- Tropical Weather
- ☐ Severe Storms
- Winter Weather

BASICS

- Water (a gallon per day, per person)
- ☐ Food (3 day supply non-perishable)
- Baby food/formula
- ☐ Flashlight with batteries
- Road maps
- ☐ Cash and bank cards
- **☐** Weather appropriate clothes, sturdy shoes
- ☐ Tent, pillows, blankets, sleeping bags

HYGIENE

- Toilet paper
- ☐ Trash bags
 - Dental care products
 - Diapers and wipes
 - Towels
 - Masks, hand sanitizer, wipes

- FIRST AID/MEDICAL
 - Prescription medication
 - Allergy and pain medication
- Bandages and gauze
- Antibiotic cream
- Medical gloves
- Tourniquet
- □ Sunscreen
- Bug spray

COMMUNICATION



- ☐ Cell phone
- □ Contact list
- Whistle
- Writing supplies
- Charger/battery

TOOLS/MISC.

- □ Pet food
- Pocket knife
- Saw or hatchet
- Manual can opener
- Matches
- Tarp
- Duct tape

DOCUMENTS



- Insurance policy
- ☐ IDs, birth record, SS card
- Deeds, leases, and titles
- Home inventory
- ☐ Family photos
- Digital backups
- Photos of property
- □ Vet records



Scan here for more information: **Build a Kit**



Build a Kit

Personalize Your Supplies

Stay Informed

Connect With Official Sources

Galveston County is the only Emergency Management
Office in the United States located with the National
Weather Service. For accurate information, connect with
Galveston County Emergency Management.







Facebook: Instagram: @galvestoncountytx



YouTube: @galvestoncountytx



Scan here for more information:
Stay Informed




Scan here to register online.

Annual Registration

STEAR

State of Texas Emergency Assistance Registration

Call 2-1-1



Register annually if you or a family member may need assistance during an emergency or evacuation due to:

- No Transportation
- **☐** Special Needs
- Medical Issues
- □ Disabilities
- ☐ Functional Needs







In Galveston County, carrying flood, windstorm, and homeowner's insurance is a good investment to ensure you have the coverage and resources you need to recover when disaster strikes.



National Flood Insurance Program



Texas Windstorm Insurance



Texas Department of Insurance

Prepare for Home Protection

Start Your Recovery Before Disaster Strikes

The best time to prepare for emergencies is now. Following the steps below can help mitigate damage and enable you to evacuate quickly if needed. Always remember to turn off utilities before you leave. Preparedness can protect your home and save lives.





MAINTAIN PREPAREDNESS

Regular maintenance can help protect your property during disasters.

- ☐ Trim trees and remove dead limbs
- ☐ Keep gutters clean and drainage flowing
- ☐ Repair any loose roof shingles
- ☐ Maintain fences and secure gates
- ☐ Plant landscaping with deep roots

PREPAREDNESS TASKS


Take precautions to protect your home.

- ☐ Collect items to cover windows and doors
- ☐ Learn location of utility shut offs
- ☐ Prepare storage for outdoor items

PROTECTIVE MEASURES

Secure home before evacuating.

- □ Cover windows and doors
- □ Secure outdoor items
- ☐ Turn off utilities



Evacuation Information

What You Need To Know



Scan here for Galveston County Emergency Alerts.

MANDATORY EVACUATIONS

are issued when forecasted conditions indicate that it is not safe for you to remain in the area. It is also an indication that emergency services may not be available until conditions improve.

VOLUNTARY EVACUATIONS

are issued when forecasted conditions indicate that it is not safe for you to remain in the area

Evacuation zones are sorted by zipcode and routes should be supported by the State with fuel, food and water. EAGUE CITY TX 146 TEXAS CITY **COASTAL ZONE** 77550 77554 77617 77551 LA MARQUE 77555 77623 77552 77563 GALVESTON 77650 77553 **ZONE A** 77510 77563 77574 77517 77565 77590 77518 77568 77591 77539 77573 77592 **ZONE B** 77511 77546 77517 77549 **GALVESTON COUNTY EVACUATION ROUTES**

PREPARE YOUR FAMILY TO BE SELF-SUFFICIENT.

Consider the needs of each family member, including pets. Bring any medication, mobility and medical devices that each individual requires.

Sheltering in Disasters

What To Expect

Evacuation Packing List

- Medication in your prescription bottles
- **☐** Mobility and medical devices
- ☐ Hearing aids/batteries and eyewear
- Hygiene items
- Diapers and formula
- □ Pet supplies and crate
- □ Food and water for a week
- **☐** Mobile devices and chargers
- Blankets and pillows
- **□** Important documents
- ☐ Digital inventory of personal property
- Extra clothing
- Cash



Returning Home

After The Disaster

RESIDENTS RETURNING AFTER A DISASTER MAY FIND FUEL, FOOD, WATER AND UTILITIES UNAVAILABLE. PLAN TO BE SELF-SUFFICIENT.



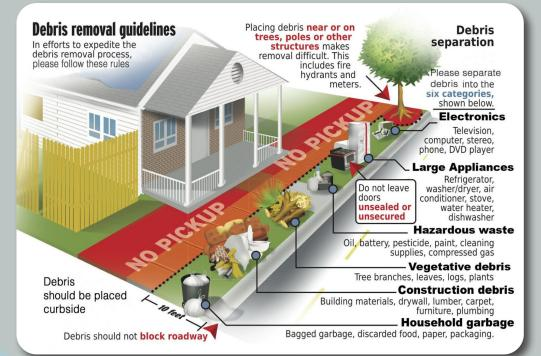
For details on how to muck and gut visit this link.



When it is safe to return, Galveston County officials will notify you of reentry plans. Bring in supplies from outside the affected area, as they may not be available after reentry. Document all damages to your property and contact your insurance company immediately. Report property damage at GCOEM.org.







Mucking & Gutting Cleaning Up After Floods

If your home is flooded, you may need to remove mud and silt with a flat shovel to prevent falls. Wet drywall must be removed quickly to slow the growth of mold. If the home received less than 4' of flooding, remove the lower 4' of drywall.



Is your business prepared for emergencies? Find answers by scanning this link.

Recovery Resources Weathering The Storm

DISASTER RECOVERY CHECKLIST

STEP 1:

Document Property Damage

STEP 2:

Report to Insurance

STEP 3:

Register with FEMA if Declared Disaster

STEP 4:

Apply for SBA Loan for damages not covered by Insurance or FEMA

STEP 5:

Contact Galveston County Long Term Recovery Group for additional resources Galvestoncountyrecovers.org



Have you invested in adequate insurance?

- ☐ Fire, Theft, & Vandalism
- Windstorm & Hail
- Business Interruption
- □ Flooding
- □ Debris Removal



Develop business resiliency plans for:

- Disaster Recovery
- Business Continuity
- **□** Employee Protection
- Property Preservation
- □ All-Hazards Insurance

Turn Around Don't Drown



■ 18-24 inches of water can carry away a truck.



12 inches of water can carry away a small car.



6 inches of water can carry away an adult.



Staying Safe in Tornadoes



Go inside quickly



Get on lowest level



Choose a windowless room



Stay until storm passes

Driving in Bad Weather

- Maintain a safety zone away from other vehicles
- Lower speed & signal early
- Do not drive into standing water





Scan above for current weather conditions, watches, and warnings.

Many Salveston March 8, 2024, 7:53 AM to 7:54 AM

Interactive weather map available at GCOEM.org

Severe Weather Threats

Winter Weather

Prepare For Cold Temperatures



Scan this code for cold weather safety tips.



Protect Pipes

Insulate pipes before a freeze. If home is vacant, turn off water & drain pipes.



Protect People & Pets

Check on vulnerable family members & bring pets inside when it's cold.



Protect Plants

Keep trees trimmed away from power lines & bring in or cover tropical plants.



Winter Road Safety

When traveling in winter weather, choose a route that avoids bridges and overpasses. Double your distance between other vehicles and don't use cruise control.

What is Wind Chill?

Wind chill describes how cold temperatures feel on skin.



Hazardous Materials

Items used everyday, such as natural gas, household chemicals and propane must be properly used, stored, and protected, to keep our homes and communities safe.







PROPANE SAFETY

- ☐ Store in cool location
- ☐ Close valves
- ☐ Install Carbon

 Monoxide Detectors
- ☐ Use in well ventilated area, 20ft from buildings.

BEFORE YOU DIG

- ☐ Required by Texas Law
- ☐ Call 8-1-1 before digging more than 16"

CHEMICALS

- ☐ Store away from sunlight, pets, & children
- ☐ Check for leaks & obey warnings





Chemical Emergencies



Scan code to sign up for emergency alerts in your area.

Prepare your family for hazards of all kinds to ensure you have the information and resources you need to make decisions in disasters and emergencies.







PREPARE

The Galveston County Local Emergency Planning Committee coordinates with local industry and emergency management partners to ensure that the community is prepared for chemical emergencies.

- ☐ Check with Local Emergency Planning Committee (LEPC)
- **☐** Enable LEPC & GCOEM Notifications



LISTEN

In the event of a chemical emergency, heed emergency alerts from official news sources and follow directions for any protective actions that may be needed.

- ☐ Listen for Emergency Alerts
- Follow directions and actions as needed



RESPOND

- If Shelter-In-Place ordered:
 - i. Go Inside Immediately
 - ii. Turn off Ventilation, AC, or Heater
 - iii. Close all Windows or Doors
 - iv. Wait until "All Clear" is given

Volunteer Organizations



CERT:

Community Emergency Response Team



Galveston County CERT-Jamaica Beach



TEXSAR:

Texas Search & Rescue



TEXSAR-Dickinson



MRC:
Medical Reserve Corps



Medical Reserve Corps-Texas City

Community Involvement



Educational Programs

For more info go to: GCOEM.org

- □ Preparedness Training
- ☐ Citizen Response to Active Shooter
- ☐ Stop the Bleed
- Internet Safety
- ☐ School Safety Support

Community Outreach

For more info go to: GCOEM.org

- ☐ Hurricane Townhalls
- ☐ Civic Groups
- ☐ Faith Based Organizations
- Business Partners
- Service Agencies



Contact Information

Bayou Vista

409-935-8348 Main 409-935-0449 Non-Emergency

Clear Lake Shores

281-334-2799 Main 281-334-1034 Non-Emergency

Dickinson

281-337-2489 Main 281-227-4700 Non-Emergency

Friendswood

281-996-3200 Main 281-996-3300 Non-Emergency

Galveston

409-797-3500 Main 409-765-3702 Non-Emergency

Hitchcock

409-986-5591 Main 409-986-5559 Non-Emergency

Jamaica Beach

409-737-1142 Main 409-737-1800 Non-Emergency

Kemah

281-334-1611 Main 281-334-5414 Non-Emergency

La Marque

409-938-9200 Main 409-938-9269 Non-Emergency

League City

281-554-1000 Main 281-332-2566 Non-Emergency

Santa Fe

409-925-6412 Main 409-925-2000 Non-Emergency

Texas City

409-948-3111 Main 409-643-5720 Non-Emergency

Tiki Island

409-935-1427 Main 409-935-6579 Non-Emergency

Call 9-1-1 For Life Threatening Emergencies

Galveston County Emergency Management

281-309-5002 Main 888-384-2000 After Hours

Galveston County Sheriff's Office

409-766-2300 Main

Galveston County Health District

409-938-7221 Main 409-948-2485 Animal Services 409-763-7202 Birth and Death Records 409-938-2456 Community Health 409-938-2234 Coastal Health & Wellness 409-938-2411 Environmental Services

Gulf Coast Center - Mental Health

409-944-4520 Main 866-729-3848 Crisis Hotline

Galveston County Parks & Senior Services

409-934-8101 Main

Galveston County Mosquito Control

800-842-5622 Main

Galveston County Nuisance Abatement

409-766-4509 Main

Galveston County - Bolivar Beach Stickers

409-934-8103 Main

Galveston County Veterans Services

409-766-2448 Main

Galveston County Constable Precinct 1

281-316-8810 Main

Galveston County Constable Precinct 2

409-770-5477 Main

Galveston County Constable Precinct 3

409-770-5172 Main

Galveston County Constable Precinct 4

281-316-8711 Main

Galveston County Clerk

409-766-2200 Galveston Office 281-316-8732 League City Office

